

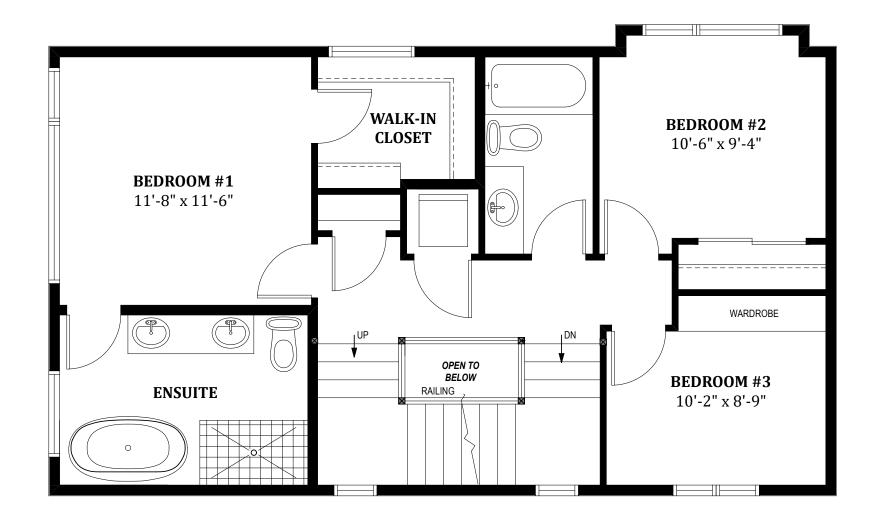
MAINFLOOR - 734 sq.ft.



© ALL DRAWINGS CONTAINED HEREIN ARE THE INTELLECTURAL PROPERTY OF DRAW Designs Ltd.

ANY REPRODUCTION IN WHOLE OR IN PART IS STRICTLY PROHIBITED WITHOUT THE EXPRESSED WRITTEN PERMISSION OF DRAW Designs Ltd.

FAILURE TO COMPLY WILL RESULT IN PROSECUTION TO THE FULLEST EXTENT OF THE LAW.



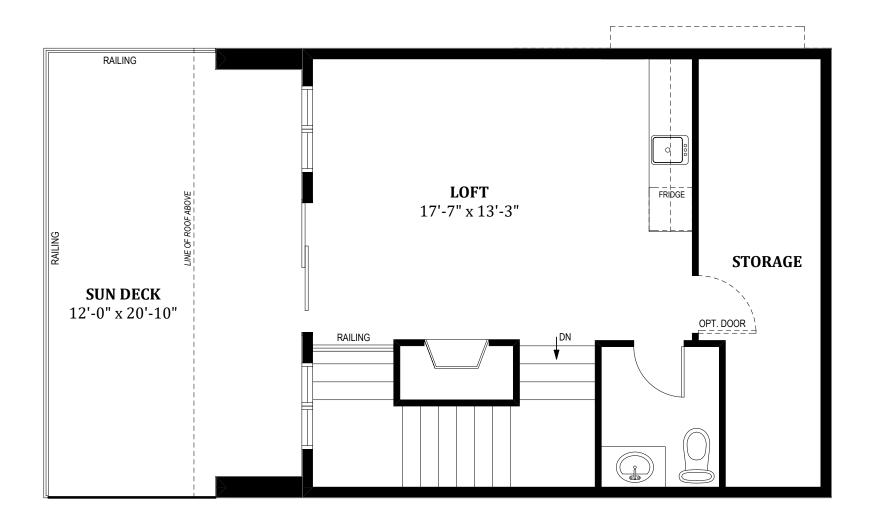
SECOND FLOOR - 758 sq.ft.



© ALL DRAWINGS CONTAINED HEREIN ARE THE INTELLECTURAL PROPERTY OF DRAW Designs Ltd.

ANY REPRODUCTION IN WHOLE OR IN PART IS STRICTLY PROHIBITED WITHOUT THE EXPRESSED WRITTEN PERMISSION OF DRAW Designs Ltd.

FAILURE TO COMPLY WILL RESULT IN PROSECUTION TO THE FULLEST EXTENT OF THE LAW.



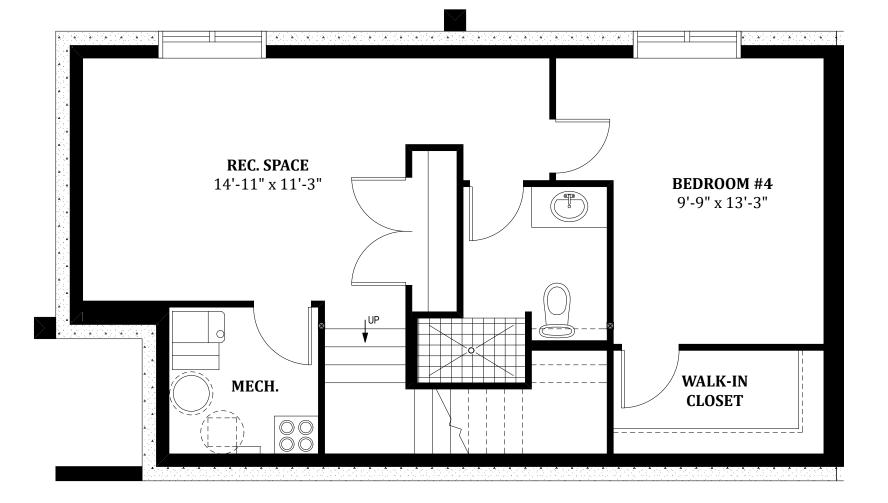
LOFT FLOOR - 343 sq.ft.



ANY REPRODUCTION IN WHOLE OR IN PART IS STRICTLY PROHIBITED WITHOUT THE EXPRESSED WRITTEN PERMISSION OF DRAW Designs Ltd.

FAILURE TO COMPLY WILL RESULT IN PROSECUTION TO THE FULLEST EXTENT OF THE LAW.





BASEMENT - 572 sq.ft.



ANY REPRODUCTION IN WHOLE OR IN PART IS STRICTLY PROHIBITED WITHOUT THE EXPRESSED WRITTEN PERMISSION OF DRAW Designs Ltd.

FAILURE TO COMPLY WILL RESULT IN PROSECUTION TO THE FULLEST EXTENT OF THE LAW.

